Demographic Profiles for Statewide



LTSS Participants

16.6%

2.4%

7.5%


2.3%

64.9%

1.0%

5.4%

96,645



Spanish 869

| Overall Population(2) | Age | LTSS Participants |
|-----------------------|-------------|-------------------|
| 6.3% | Under 5yrs. | 1.6% |
| 14.3% | 5-15 yrs. | 9.3% |
| 11.5% | 16-24 yrs. | 7.1% |
| 52.0% | 25-64 yrs. | 42.0% |
| 13.7% | 65-84 yrs. | 28.1% |
| 2.2% | 85+ yrs. | 12.0% |
| | | |

By 2030,

21.2% of Statewide County will be 65 years or older

Compared to 14.8% in 2015(5)

Long-term Services and Supports(1): By the Numbers (January 2018)

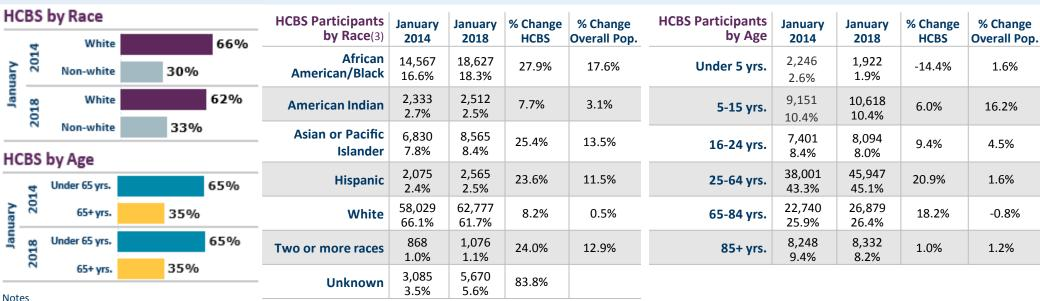
| Estimated Total Population(2): | | |
|--------------------------------|--|--|
| 5,611,179 | | |
| (July 2018) | | |
| Number Receiving LTSS: | | |
| 116,593 | | |
| (January 2018) | | |
| Number Receiving HCBS: | | |
| 101,792 | | |
| (January 2018) | | |
| Number Institutional Setting: | | |
| 15,128 | | |
| (January 2018) | | |

Home and Community-based Services(6): Change over time (January 2014 vs. January 2018)

11.0%

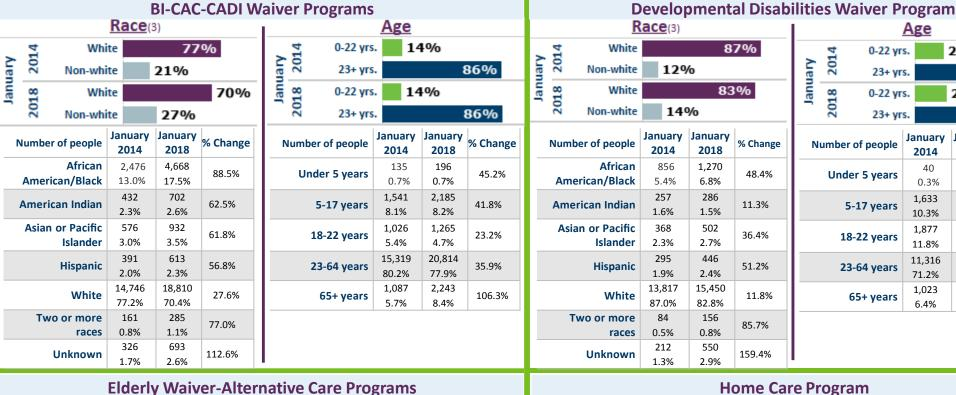
speak a language other than

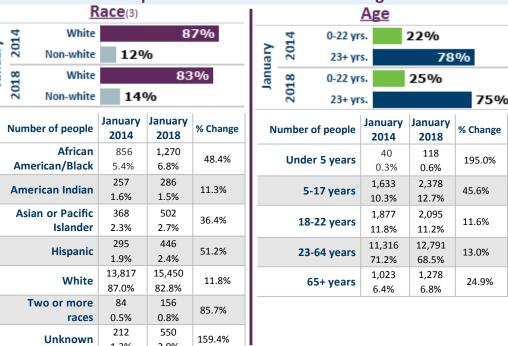
English at home(4)

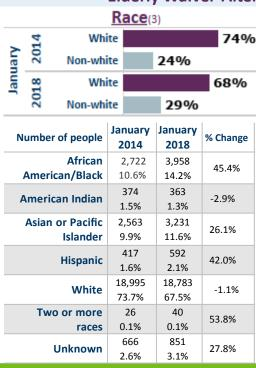


- (1) Long-term Services and Supports (LTSS) includes people receiving care in an institution such as nursing facility or ICF-DD, through HCBS waivers, Alternative Care, Consumer Support grants, & State Plan Home Care. (2) Population data from U.S. Census Bureau's Vintage 2018 Population Estimates released June 2019
- (3) Hispanic includes people of all races and is not included in any other race category
- (4) U. S. Census Bureau, 2011-2015 American Community Survey 5-Yr Estimates
- (5) MN State Demographic Center, County Population Projections released March 2017
- (6) Home and Community-based Services (HCBS) includes people on Home and Community-based Waivers, Alternative Care, Consumer Support grants, and State Plan Home Care







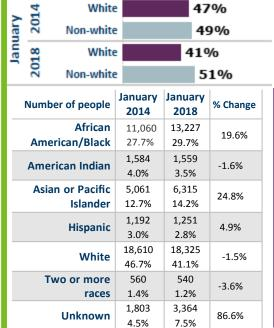




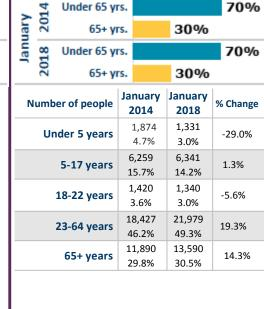
Age

65-84 yrs.

73%



Race(3)



Age